## Korean Journal for Food Science of Animal Resources

Korean J. Food Sci. An. 2018 June 38(3):476~486 DOI https://doi.org/10.5851/kosfa.2018.38.3.476 pISSN: 1225-8563 eISSN: 2234-246X www.kosfa.or.kr



# Effect of Homogenization Pressure and Supplementation with Sucrose Fatty Acid Ester on the Physical Properties of Dairy Cream-based Emulsions

Chan-Won Seo<sup>1,2</sup>, Shin-Ho Kang<sup>1</sup>, Yong-Kook Shin<sup>1</sup>, and Byoungseung Yoo<sup>2,\*</sup>

- <sup>1</sup>R&D Center, Seoul Dairy Cooperative, Ansan 15407, Korea
- <sup>2</sup>Department of Food Science and Biotechnology, Dongguk University-Seoul, Goyang 10326, Korea



Received February 16, 2018
Revised April 17, 2018
Accepted April 19, 2018

\*Corresponding author: Byoungseung Yoo Department of Food Science and Biotechnology, Dongguk University-Seoul, Goyang 10326, Korea

Tel: +82-31-961-5141 Fax: +82-31-961-5650 E-mail: bsyoo@dongguk.edu

**Abstract** In this study, the droplet size distribution, rheological properties, and stability of dairy cream-based emulsions homogenized with different sucrose fatty acid ester (SFAE, a non-ionic small-molecule emulsifier) concentrations (0.08%, 0.16%, and 0.24% w/w) at different homogenization pressures (10 MPa and 20 MPa) were examined. Homogenization at a high pressure resulted in a smaller droplet size and narrower droplet size distribution. The D[4,3] (volume-weighted mean) and D[3,2] (surface-weighted mean) values of the emulsions decreased with an increase in the SFAE concentration. The flow properties of the emulsions homogenized with SFAE showed shear-thinning (n=0.21-0.46) behavior. The apparent viscosity ( $\eta_{a,10}$ ) and consistency index (K) of the homogenized emulsions were lower than those of the control sample that is nonhomogenized and without SFAE, and decreased with an increase in SFAE concentration. The storage modulus (G') and loss modulus (G") of all emulsions homogenized with SFAE were also lower than those of the control sample. The stability of all emulsions with SFAE did not show any significant change for 30 d at 5°C. However, the emulsions stored at 40°C were unstable over the storage period. Therefore, the addition of SFAE enhanced the stability of dairy cream emulsions during storage at refrigeration temperature (5°C).

**Keywords** dairy cream emulsion, sucrose fatty acid ester, droplet size distribution, rheological properties, stability

#### Introduction

Emulsions are complex and thermodynamically unstable systems consisting of two immiscible phases (Perrier-Cornet et al., 2005; Zhao et al., 2009). There are two types of emulsions, namely, oil-in-water (O/W) and water-in-oil (W/O). The oil-in-water emulsion is a system that is made up of oil droplets dispersed in a continuous water phase, whereas the water-in-oil emulsion is a system that is made up of water droplets dispersed in a continuous oil phase (Pal, 2011). Emulsifiers are compounds that facilitate the

formation of emulsions and stabilize the emulsion droplets, and consequently, are widely employed in different industries (Rouimi et al., 2005). Emulsifiers that have hydrophilic and hydrophobic groups can be characterized by hydrophilic-lipophilic balance (HLB) values. Emulsifiers with low HLB values (<7) stabilize water-in-oil emulsions, whereas emulsifiers with high HLB values (>7) stabilize oil-in-water emulsions (Pichot et al., 2010).

Sucrose fatty acid ester (SFAE) is a non-ionic small-molecule emulsifier that contains a hydrophilic sucrose group and one or more fatty acids as the lipophilic group (Szűts and Szabó-Rèvèsz, 2012). The HLB values of SFAE can be modulated by attaching different numbers and types of fatty acids to the sucrose moiety. Therefore, their HLB values can range from 1 to 16. SFAE is widely used in the pharmaceutical and cosmetics industries (Cheng et al., 2016; Choi et al., 2011). It is also produced from natural resources such as sucrose and vegetables, and have low toxicity, good taste, and high biodegradability. SFAE is increasingly being used in food and beverage industries as an emulsifier (Ariyaprakai et al., 2013).

Homogenization is a widely used process in food, pharmaceutical, and biotechnology industries that allows the mixing of two immiscible phases. The intense disruptive forces of homogenization can break down fat globules and improve the stability of emulsions by reducing the creaming rate. Homogenization not only reduces the droplet size but also deflocculates the clusters of fat globules and distributes the droplets uniformly (Floury et al., 2000; Heffernan et al., 2009). The effect of homogenization on emulsions has been reported in studies that have mostly focused on high-pressure or ultra-high-pressure homogenization (Floury et al., 2000; Lee et al., 2009; Roach and Harte, 2008). However, Perrier-Cornet et al. (2005) pointed out that ultra-high-pressure homogenization has side effects such as increased product temperature, valve corrosion, and high operating costs. Consequently, in dairy processing plants, conventional pressure homogenization (no more than 50 MPa) is still widely used for the industrial production of dairy products.

Milk-based products, such as dairy cream, butter, and ice cream, are oil-in-water or water-in-oil emulsions. Dairy cream is a representative dairy product of oil-in-water emulsion with a high milk fat content (typically 30–40%) and is prepared from milk by centrifugal separation (Hussain et al., 2017). Dairy cream is generally used to produce various food products such as cakes, soups, and creamy beverages. However, it is unstable because of its high milk fat content, which can result in creaming, coalescence, and flocculation (Long et al., 2012; Tual et al., 2006; Zhao et al., 2009). To improve the stability of creams, several studies have been conducted to evaluate the effect of emulsifiers such as sorbitan monostearate (Zhao et al., 2013), glycerol monostearate (Wu et al., 2016), and Tween 80 (Hussain et al., 2017). The objective of this study is to investigate the effect of different SFAE concentrations (0.08%, 0.16%, and 0.24% w/w) on the droplet size distribution, rheological properties, and stability of the dairy cream-based emulsions at different conventional homogenization pressures (10 MPa and 20 MPa).

### **Materials and Methods**

#### **Materials**

Dairy cream was obtained from Seoul Dairy Cooperative (Korea). Cream was prepared by concentrating the milk by centrifugal separation. It was pasteurized without any mechanical treatment or adding other ingredients, and the final milk fat and protein contents were 38% and 2%, respectively. The SFAE (DK ESTER-F160) supplied by Dai-Ichi Kogyo Seiyaku Co., Ltd. (Japan) is used as an emulsifier. The fatty acids of the SFAE used in this study were composed of palmitic acid and stearic acid, and the HLB value of SFAE was in the range of 15–16. Sodium azide (Sigma-Aldrich Chemical Co., USA) was also used to inhibit the growth of microorganisms during storage.

#### **Preparation of emulsions**

The emulsions were comprised of 50% (w/w) dairy cream, 0.02% (w/w) sodium azide (as an antimicrobial agent), distilled water, and SFAE (0.08%, 0.16%, and 0.24% w/w). As it was difficult to dissolve the SFAE in water, distilled water was preheated in a water bath at 70°C for 30 min. The dairy cream was also pre-heated at 60°C to minimize protein denaturation. SFAE and sodium azide were added to the pre-heated distilled water and mixed using a stirrer (Eurostar 20 High speed digital stirrer, IKA®, Germany) at 2,000 rpm for 1 min. Next, the pre-heated dairy cream was added slowly into the aqueous phase with SFAE and sodium azide, and the mixture was allowed to mix at 2,000 rpm for 5 min. Homogenization was carried out using a two-stage valve homogenizer (APV-1000, Invensys APV, Denmark) at two different homogenization pressures (10 MPa and 20 MPa), and 20% of the total pressure was maintained in the second stage valve. Finally, the homogenized emulsions were immediately placed in ice water for 30 min and stored overnight at 5°C. The control sample did not contain any SFAE and was not homogenized.

#### Measurements of droplet size distribution

The droplet size distribution of the dairy cream-based emulsions was determined using a laser light scattering droplet size analyzer (Mastersizer 3000, Malvern Instruments Ltd., UK). The emulsions were added to distilled water until an obscuration rate of 5–15% was achieved with stirring at 1,000 rpm. The absorption coefficient was 0.01, and the refractive indexes of milk fat and water were 1.462 and 1.330, respectively. The D[4,3], D[3,2], Dv10, Dv50, and Dv90 values were used to interpret the droplet size distribution, and calculated using Malvern software (version 3.20, Malvern Instruments Ltd., UK). The D[4,3] value is the volume-weighted mean that is defined as the average diameter calculated on a volume basis, and the D[3,2] value is the surface-weighted mean that is defined as the average diameter calculated on a surface basis. Dv10, Dv50, and Dv90 refer to the average droplet sizes corresponding to the cumulative distributions at 10%, 50%, and 90%, respectively.

#### Rheological measurements

The rheological properties of the dairy cream-based emulsions were determined using a rheometer (HAKKE Roto Visco-1, Thermo Fisher Scientific, Germany) with a plate-plate system (35 mm in diameter with a gap of 500 μm). Steady shear rheological properties were determined over a shear rate range of 0.4–100 s<sup>-1</sup>. To describe the steady shear rheological properties of the emulsions, the data were fitted to the well-known power law model (Eq. (1)).

$$\sigma = K\dot{\gamma}^n \tag{1}$$

where  $\sigma$  is the shear stress (Pa),  $\dot{\gamma}$  is the shear rate (s<sup>-1</sup>), K is the consistency index (Pa s<sup>n</sup>), and n is the flow behavior index (dimensionless). Using the magnitudes of K and n obtained from the power law model, the apparent viscosity ( $\eta_a$ ) was calculated at 10 s<sup>-1</sup>.

Dynamic shear data were obtained from frequency sweeps over a range of angular frequencies (0.63–62.8 rad s<sup>-1</sup>) at 2% strain. Haake Rheowin software (version 4.41.0000, Thermo Fisher Scientific, Germany) was used to collect the rheological data and to calculate the storage modulus (G') and loss modulus (G"). The G' value is a measure of elastic response that is recoverable, and the G" value is a measure of viscous response that is lost as viscous dissipation. In order to relax the samples prior to the steady and dynamic shear rheological measurements, all samples were allowed to rest on the plate at 4°C for 5

min. All rheological measurements were performed in triplicate at 4°C.

#### Measurements of emulsion stability

To measure the stability of the dairy cream-based emulsions, they were transferred to 50 mL conical tubes and stored at two temperatures (5°C and 40°C). Samples (15 mL) were collected from the top and bottom of the emulsions and their stabilities were evaluated by measuring the droplet size and distribution on day 7, day 15, and day 30.

#### Statistical analysis

All results are expressed as the mean $\pm$ standard deviation. Statistical analysis was performed using one-way ANOVA followed by Duncan's test with IBM SPSS Statistics 24 (IBM Software, USA). A value of p<0.05 was considered significant.

## **Results and Discussion**

#### **Droplet size distribution**

The effect of homogenization pressure and SFAE concentration on the droplet size distribution of dairy cream-based emulsions is shown in Fig. 1 and Table 1. The D[3,2] and D[4,3] values of the control were 2.32 μm and 3.32 μm, respectively. In contrast, all homogenized emulsions had lower D[3,2] values (0.84–1.15 μm) and D[4,3] values (1.02–1.49 μm). Furthermore, as shown in Fig. 1, all homogenized emulsions had a smaller droplet size and narrower droplet distribution than those of the control. These results were found to be in good agreement with those of previous studies that investigated the effect of homogenization on these parameters (Lee et al., 2009; Heffernan et al., 2009). Our results could be explained by the disruptive forces occurred during homogenization. The intense turbulence and shearing forces, which were generated when the coarse emulsions passed through the interaction chamber in the homogenizer, led to the breaking up of larger droplets into smaller droplets (Floury et al., 2000; Long et al., 2012).

The D[4,3] value demonstrated that the droplet size of the emulsions homogenized at 20 MPa was smaller (1.02–1.28 µm) than that of the emulsions homogenized at 10 MPa (1.35–1.49 µm). However, the emulsion homogenized with 0.08% (w/w) SFAE at 20 MPa showed a wide distribution with a low Dv10 value of 0.53 µm and a high Dv90 value of 2.31 µm. In this case, an asymmetrical droplet size distribution with a shift towards larger droplets was also observed (Fig. 1B), which indicated that some of the milk fat droplets that broke during homogenization had re-flocculated. A high homogenization pressure decreased the droplet size and increased the newly formed surface area. The homogenized small droplets were rapidly re-flocculated or protected from aggregation by absorbing proteins and emulsifiers on the newly formed surface area (Jafari et al., 2004). Consequently, as the homogenization pressure increased and the droplet size decreased, the newly formed surface area became larger and required more proteins and emulsifiers to be absorbed on the droplet surface (Lee et al., 2009; Heffernan et al., 2009). Therefore, in the case of the emulsion homogenized at a high pressure (20 MPa) with low SFAE concentration (0.08% w/w), the partial flocculation of milk fat could be attributed to the lack of proteins and SFAE, which completely covered the large surface area of the newly formed milk fat droplets.

As the concentration of SFAE was increased, the D[4,3] and D[3,2] values decreased from 1.49 to 1.02  $\mu$ m and from 1.15 to 0.84  $\mu$ m, respectively (Table 1). This could be explained by the competition between the disruption and formation of fat droplets generated during homogenization. If the timescale of collision between the droplets was longer than the timescale of the adsorption of the emulsifier to the droplet surface, fat droplets would be re-flocculated and larger droplets will be formed

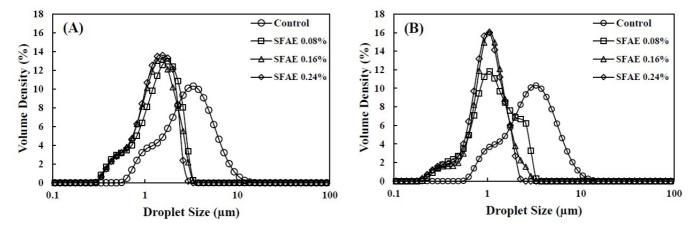


Fig. 1. Effect of homogenization pressure on the droplet size distribution of dairy cream-based emulsions with different sucrose fatty acid ester (SFAE) concentrations. (A) 10 MPa, (B) 20 MPa. Control (non-homogenized and without SFAE).

Table 1. Droplet size distribution of dairy cream-based emulsions with different sucrose fatty acid ester (SFAE) concentrations and homogenization pressures

Pressure	Concentration	Droplet size (µm)					
(MPa)	(%)	D[3,2]	D[4,3]	Dv 10	Dv 50	Dv 90	
Control		2.32±0.01ª	$3.32{\pm}0.01^a$	1.16±0.01a	2.95±0.01a	5.86±0.01ª	
10	0.08	1.15±0.01 <sup>b</sup>	1.49±0.01 <sup>b</sup>	0.61±0.00b	1.45±0.01 <sup>b</sup>	2.40±0.03b	
	0.16	$1.11 \pm 0.01^{c}$	$1.40{\pm}0.02^{c}$	$0.62 \pm 0.00^{c}$	1.35±0.01°	$2.27{\pm}0.04^{c}$	
	0.24	$1.10\pm0.01^{c}$	$1.35 \pm 0.01^d$	$0.63 \pm 0.00^{c}$	$1.32 \pm 0.01^d$	$2.09{\pm}0.02^{d}$	
20	0.08	$0.95\pm0.00^{d}$	1.28±0.01e	0.53±0.00 <sup>d</sup>	1.13±0.01e	2.31±0.04°	
	0.16	$0.88 \pm 0.00^{\rm e}$	$1.10{\pm}0.00^{\mathrm{f}}$	$0.56 \pm 0.00^{e}$	$1.04{\pm}0.00^{\mathrm{f}}$	$1.72 \pm 0.01^{e}$	
	0.24	$0.84{\pm}0.01^{\rm f}$	$1.02 \pm 0.01^{g}$	$0.53 \pm 0.01^{\rm f}$	$0.99{\pm}0.00^{\rm g}$	$1.56 \pm 0.02^{\rm f}$	

Control is non-homogenized and without SFAE.

Values are the mean±SD of triplicate measurements.

(Jafari et al., 2004). Small-molecule emulsifiers such as SFAE would also be quickly absorbed at the newly formed interface, leading to further disruptions by reducing the interfacial tension (Leong et al., 2011; Pichot et al., 2010). Therefore, the addition of SFAE inhibited the re-flocculation of milk fat droplets in dairy cream-based emulsions during homogenization and thus prevented the phase separation of the initial emulsion.

#### **Rheological properties**

The shear stress ( $\sigma$ ) versus shear rate ( $\dot{\gamma}$ ) data for dairy cream-based emulsions with different SFAE concentrations (0.08%, 0.16%, and 0.24% w/w) and homogenization pressures (10 MPa and 20 MPa) are shown in Fig. 2 and Table 2. Experimental data of  $\sigma$  and  $\dot{\gamma}$  were well-fitted to the power law model with high determination coefficients ( $r^2$ =0.96–0.98) (Table 2). All emulsions exhibited a high shear-thinning behavior with flow behavior index (n) values that were lower than 1 (n=0.21–0.46). These results were consistent with those of previous studies (Leong et al., 2011; Long et al., 2012; Zhao et al., 2014). At low shear rates, the shear force was insufficient to deform the flocculated droplets with a fixed size and shape, resulting in high viscosity. However, at high shear rates, the shear force proved to be sufficient for the deformation and breaking up of the flocculated droplets, resulting in low viscosity (Derkach, 2009; Floury et al., 2000). Therefore, a decrease in the

<sup>&</sup>lt;sup>a-g</sup> Mean values in the same column with different letters are significantly different (p<0.05).

homogenization pressure and SFAE concentration led to a lower n value because of the re-flocculation of milk fat (Table 2). Consequently, the shear-thinning behavior of emulsions could be explained by the structural breakdown of flocculated droplets. The breakup of the droplets during shear could have a significant effect on the flow behavior of emulsions (Long et al., 2012).

The  $\eta_{a,10}$  values (0.10–0.21 Pa s) of the emulsions homogenized with SFAE were lower than that of the control (0.23 Pa s), and they decreased with increasing SFAE concentration and homogenization pressure. All emulsions had a lower K (0.35–

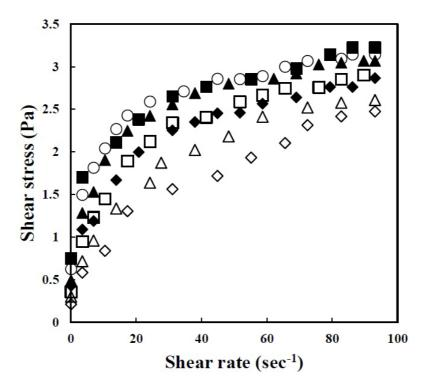


Fig. 2. Shear stress-shear rate plots for dairy cream-based emulsions with different sucrose fatty acid ester (SFAE) concentrations and homogenization pressures. ○: Control (non-homogenized and without SFAE), ■: 10 MPa - 0.08%, ▲: 10 MPa - 0.16%, ♦: 10 MPa - 0.24%, □: 20 MPa - 0.08%, △: 20 MPa - 0.16%, ♦: 20 MPa - 0.24%.

Table 2. Steady shear rheological properties of dairy cream-based emulsions with different sucrose fatty acid ester (SFAE) concentrations and homogenization pressures

Pressure	Concentration	Apparent viscosity	Power law			
(MPa)	(%)	$\eta_{a,10}[Pa\ s]$	n [-]	K[Pa s <sup>n</sup> ]	r <sup>2</sup>	
Control		0.23±0.02ª	$0.29{\pm}0.02^a$	$1.16{\pm}0.07^{a}$	0.98	
10	0.08	0.21±0.01ª	0.21±0.01 <sup>b</sup>	1.28±0.01 <sup>b</sup>	0.98	
	0.16	$0.19\pm0.01^{b}$	$0.24 \pm 0.01^{b}$	$1.06 \pm 0.05^{c}$	0.97	
	0.24	$0.16 \pm 0.00^{\circ}$	$0.31 \pm 0.02^{ac}$	$0.78{\pm}0.02^{\rm d}$	0.98	
20	0.08	0.16±0.01°	0.34±0.02 <sup>cd</sup>	0.73±0.01 <sup>d</sup>	0.96	
	0.16	$0.12 \pm 0.01^{d}$	$0.36 \pm 0.04^{d}$	$0.51 \pm 0.04^{e}$	0.96	
	0.24	$0.10\pm0.02^{d}$	$0.46 \pm 0.03^{e}$	$0.35{\pm}0.04^{\rm f}$	0.97	

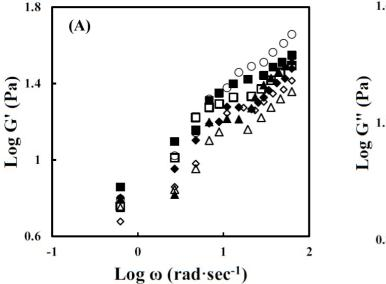
Control is non-homogenized and without SFAE.

Values are the mean±SD of triplicate measurements.

<sup>&</sup>lt;sup>a-f</sup> Mean values in the same column with different letters are significantly different (p<0.05).

 $1.06 \text{ Pa s}^n$ ) than that of the control ( $1.16 \text{ Pa s}^n$ ), except for the emulsion homogenized with 0.08% (w/w) SFAE at 10 MPa (K=1.28 Pa s<sup>n</sup>). At the same SFAE concentration, emulsions with a low homogenization pressure (10 MPa) had higher  $\eta_{a,10}$  and K values than those of the emulsions with a high homogenization pressure (20 MPa). This result could be attributed to the lack of proteins and SFAE on the droplet surface. At a low homogenization pressure, the fat droplets are large and the surface of the newly formed droplets is small. Consequently, the relative concentrations of the aqueous proteins and SFAE increased at a low homogenization pressure and these emulsifiers formed micelles that led to an increase in the viscosity (Granger et al., 2005; Zhao et al., 2014).

Fig. 3 shows the changes in the storage modulus (G') and loss modulus (G") as a function of frequency (ω) for the dairy cream-based emulsions with different homogenization pressures (10 MPa and 20 MPa) and SFAE concentrations (0.08%, 0.16%, and 0.24% w/w). The G' and G" values increased with increasing ω, except for the G" of the emulsion homogenized with 0.08% (w/w) SFAE at 10 MPa. As the ω increased, the G' values increased more sharply than the G" values, indicating an increase in the elastic properties at a high frequency. The G' and G" values of the control were higher than those of all emulsions homogenized with SFAE. This is in good agreement with the results of Hussain et al. (2017); these authors found that the dynamic moduli (G' and G") values of the commercially available creams stabilized by sodium caseinate and Tween 80 decreased with the increasing homogenization pressure because of the differences in the coating layers of milk fat droplets. According to Derkach (2009), the rheological properties of the emulsions are affected by the surface properties of the fat droplets. During homogenization, the surface of the milk fat droplets is covered by proteins such as casein, and the adsorbed protein can form a casein gel matrix, thus resisting against deformation (Hussain et al., 2017; Murray, 2002). Accordingly, the decrease in G' and G" for emulsions homogenized with SFAE can be attributed to these emulsifiers being absorbed on the milk fat surface, which could result in changes in the properties of the interfacial surface. From these observations, it was concluded that SFAE concentration and homogenization pressure affect the rheological properties of dairy cream-based emulsions.



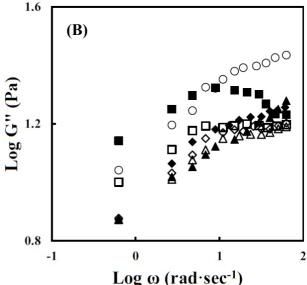


Fig. 3. Plots of log G' (storage modulus) and G" (loss modulus) versus log ω of dairy cream-based emulsions with different sucrose fatty acid ester (SFAE) concentrations and homogenization pressures. ○: Control (non-homogenized and without SFAE), ■: 10 MPa - 0.08%, ▲ 10 MPa - 0.16%, ♦: 10 MPa - 0.24%, □: 20 MPa - 0.08%, △: 20 MPa - 0.16%, ♦: 20 MPa - 0.24%.

#### Stability of emulsions

The D[4,3] value calculated from the volume distribution is more suitable than the D[3,2] value for representing the average droplet size with a higher volume and flocculation of the fat droplets (Ariyaprakai et al., 2013). Therefore, the D[4,3] value was used to examine the physical stability of the dairy cream-based emulsions during storage at different temperatures (5°C and 40°C). The D[4,3] values of the top and bottom emulsions with different homogenization pressures (10 MPa and 20 MPa) and SFAE concentrations (0.08%, 0.16%, and 0.24% w/w) are shown in Table 3. In the control, phase separation was observed after storage at 40°C for 7 d. In the case of the control sample stored at 5°C, the droplet size of the top emulsion (10.5  $\mu$ m) was larger than that of the bottom emulsion (3.16  $\mu$ m) on day 7, and phase separation was observed on day 15. It has been previously shown that thermodynamically unstable emulsions are easily flocculated by droplet-droplet interactions during storage (Cheng et al., 2016). Therefore, the phase separation of the control could be attributed to the flocculation of milk fat droplets during storage, owing to the unstable emulsions that were non-homogenized or without additives.

The dairy cream-based emulsions homogenized with SFAE did not show any significant change when stored at 5°C for 30 d. However, in the case of storage at 40°C, the droplet size of the top emulsion became larger than that of the bottom emulsion over the storage period (Table 3). This result implied that the flocculation of milk fat droplets had occurred in the emulsions. According to Stokes's law, the creaming rate increases with an increase in the diameter of the droplets (Long et al., 2012). Flocculated fat could float upward during storage owing to its low density, resulting in a difference in the droplet size between the top and bottom emulsions (McCrae et al., 1999). The droplet size distribution data for the top of the dairy creambased emulsions stored at 40°C for 30 d are shown in Fig. 4. All emulsions had a secondary peak in the larger size region during storage at 40°C for 30 d, indicating the formation of large droplets. The emulsion homogenized with 0.08% (w/w) SFAE at 20 MPa had a peak with a large tail in the larger size region after storage for 7 d. This peak was divided into two

Table 3. D[4,3] value of dairy cream-based emulsions with different sucrose fatty acid ester (SFAE) concentrations and homogenization pressures at different storage times and temperatures

Variables		Control	10 Mpa			20 Mpa			
		Control	0.08%	0.16%	0.24%	0.08%	0.16%	0.24%	
5°C	7 d	Top	$10.5 \pm 0.15^a$	$1.63{\pm}0.01^{ae}$	$1.55\pm0.01^{a}$	$1.55{\pm}0.01^a$	$1.51{\pm}0.01^{ab}$	$1.14{\pm}0.01^{ab}$	$1.10\pm0.01^{ab}$
		Bottom	$3.16{\pm}0.01^{b}$	$1.56\pm0.01^{b}$	$1.53\pm0.01^{a}$	$1.53{\pm}0.03^a$	$1.48{\pm}0.01^a$	1.13±0.01a	$1.13{\pm}0.02^{b}$
	15 d	Top	-	$1.64{\pm}0.01^{ae}$	$1.52{\pm}0.00^{ab}$	$1.53{\pm}0.01^{ab}$	$1.53 \pm 0.03^{b}$	$1.14{\pm}0.01^{bc}$	$1.08{\pm}0.01^a$
		Bottom	-	$1.61 \pm 0.01^{a}$	$1.52{\pm}0.02^{ab}$	$1.54{\pm}0.01^{ab}$	$1.52{\pm}0.02^{ab}$	$1.15{\pm}0.00^{cd}$	$1.09{\pm}0.01^a$
	30 d	Top	-	$1.62 \pm 0.01^{ae}$	$1.54\pm0.00^{a}$	$1.55{\pm}0.02^{ab}$	$1.52{\pm}0.02^{ab}$	$1.15{\pm}0.00^{cd}$	$1.09{\pm}0.00^a$
		Bottom	-	$1.57 \pm 0.01^{b}$	$1.50\pm0.01^{b}$	$1.55{\pm}0.00^{ab}$	$1.53 \pm 0.00^{b}$	$1.15{\pm}0.00^{cd}$	1.08±0.01a
40°C	7 d	Top	-	$1.70 \pm 0.02^{c}$	$1.55{\pm}0.00^a$	$1.54{\pm}0.01^{ab}$	$2.70\pm0.05^{c}$	$1.16\pm0.00^{d}$	1.16±0.01°
		Bottom	-	$1.64{\pm}0.03^{ae}$	$1.53{\pm}0.00^a$	$1.53{\pm}0.01^{ab}$	$2.30{\pm}0.04^{d}$	$1.14{\pm}0.00^{bc}$	1.15±0.01°
	15 d	Top	-	$1.75 \pm 0.01^d$	$1.58\pm0.00^{c}$	$1.65 \pm 0.00^{c}$	$3.14 \pm 0.01^{e}$	$1.22 \pm 0.00^{e}$	$1.21{\pm}0.01^{d}$
		Bottom	-	$1.65 \pm 0.01^{e}$	$1.44{\pm}0.00^d$	$1.56{\pm}0.01^{b}$	$2.77{\pm}0.01^{\rm f}$	$1.14{\pm}0.00^{bc}$	$1.10\pm0.01^{ab}$
	30 d	Top	-	$6.63{\pm}0.03^{\rm f}$	$8.06 \pm 0.03^{e}$	$9.33{\pm}0.03^{\rm d}$	-	$3.25{\pm}0.02^{\rm f}$	$7.00{\pm}0.05^{e}$
		Bottom	-	$4.17 \pm 0.03^{g}$	$4.15{\pm}0.03^{\rm f}$	$3.77 \pm 0.02^{e}$	-	$1.18\pm0.00^{g}$	$1.98\pm0.02^{\rm f}$

Control is non-homogenized and without SFAE.

Values are the mean±SD of triplicate measurements.

<sup>&</sup>lt;sup>a-g</sup> Mean values in the same column with different letters are significantly different (p<0.05).

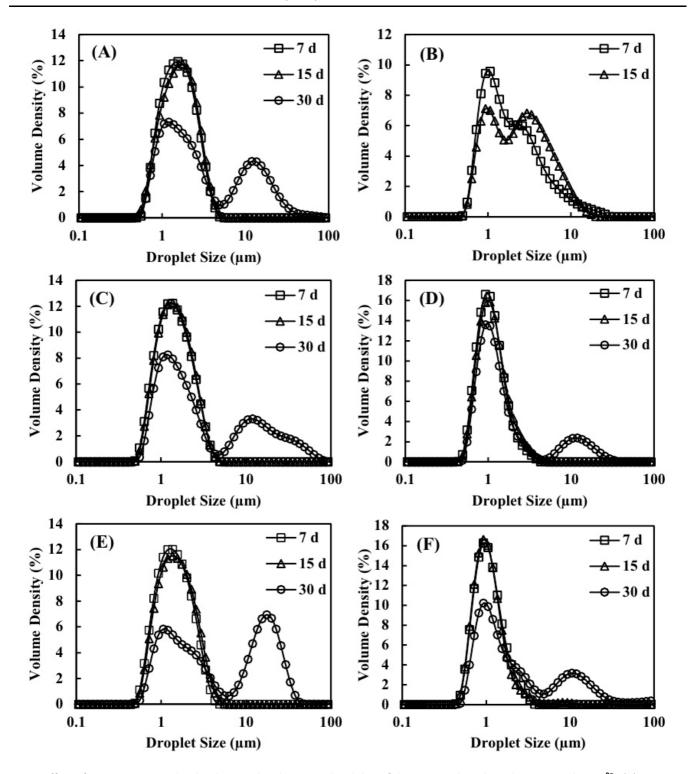


Fig. 4. Effect of storage time on the droplet size distribution and stability of dairy cream-based emulsions stored at 40  $^{\circ}$ C. (A) 10 MPa - 0.08%, (B) 20 MPa - 0.08%, (C) 10 MPa - 0.16%, (D) 20 MPa - 0.16%, (E) 10 MPa - 0.24%, (F) 20 MPa - 0.24%.

on day 15, and phase separation was observed on day 30. This could be explained by considering the formation of unstable emulsions with a low concentration of SFAE, which were unable to completely cover the newly formed droplet surface during homogenization at high pressures (Floury et al., 2000; Heffernan et al., 2009). Therefore, the milk fat droplets of emulsions stored at 40°C flocculated more rapidly than those of emulsions stored at 5°C, resulting in phase separation.

When stored at 40°C for 30 d, the droplet size of the top emulsion increased with the increasing SFAE concentration at the same homogenization pressure, indicating that with a higher SFAE concentration, the emulsion would be more unstable at high temperatures. These findings could be attributed to the protein-surfactant interactions, which affected the stability of the emulsions because of competitive adsorption and displacement (Rouimi et al., 2005). In the presence of an emulsifier, the interfacial strength was reduced as a result of competitive adsorption with proteins, and consequently, the proteins initially adsorbed at the fat droplet interface were released into the aqueous phase (Granger et al., 2005). This produced a thinner and more fragile membrane on the fat droplets, and the emulsion became more susceptible to partial flocculation. Similarly, in the case of emulsions stabilized by milk protein and SFAE, it was found that SFAE weakened the interfacial layer of fat droplets in the emulsions by displacing the proteins (Cheng et al., 2016; Tual et al., 2006). Therefore, the increase in droplet size with an increase in SFAE concentration was attributed to the SFAE adsorbed on the fat droplet, which contributed to the instability of the emulsions at a high temperature (40°C) because of fragile membranes.

## **Conclusions**

In the present study, we found that the physical properties of dairy cream-based emulsions were significantly affected by the addition of SFAE and the homogenization pressure. The droplet sizes in the emulsion decreased with the increasing SFAE concentration by further disrupting the milk fat droplets during homogenization. The rheological properties of the dairy cream emulsions were also dependent on the SFAE concentration and homogenization pressure. This result was attributed to the differences in the interfacial surface, which was covered with SFAE during homogenization. Although the cream emulsions homogenized with SFAE were very unstable during storage at 40°C, all emulsions stored at 5°C were stable for 30 d. From these observations, it was suggested that the addition of SFAE contributed to the formation of stable dairy cream emulsions during homogenization, and that the emulsions with SFAE were very stable during storage at refrigeration temperature (5°C). Therefore, the findings of this study are useful for producing food and beverages that contain dairy cream.

## References

- Ariyaprakai S, Limpachoti T, Pradipasena P. 2013. Interfacial and emulsifying properties of sucrose ester in coconut milk emulsions in comparison with Tween. Food Hydrocoll 30:358-367.
- Cheng JJ, Cui J, Ma Y, Yan T, Wang L, Li H, Li X. 2016. Effects of soy-to-milk protein ratio and sucrose fatty acid ester addition on the stability of ice cream emulsions. Food Hydrocoll 60:425-436.
- Choi SJ, Decker EA, Henson L, Popplewell LM, Xiao H, McClements DJ. 2011. Formulation and properties of model beverage emulsions stabilized by sucrose monopalmitate: Influence of pH and lyso-lecithin addition. Food Res Int 44:3006-3012.
- Derkach SR. 2009. Rheology of emulsions. Adv Colloid Interface Sci 151:1-23.
- Floury J, Desrumaux A, Lardières J. 2000. Effect of high-pressure homogenization on droplet size distributions and rheological properties of model oil-in-water emulsions. Innov Food Sci Emerg Technol 1:127-134.
- Granger C, Barey P, Veschambre P, Cansell M. 2005. Physicochemical behavior of oil-in-water emulsions: Influence of milk protein mixtures, glycerol ester mixtures and fat characteristics. Colloids Surf B Biointerfaces 42:235-243.
- Heffernan SP, Kelly AL, Mulvihill DM. 2009. High-pressure-homogenised cream liqueurs: Emulsification and stabilization efficiency. J Food Eng 95:525-531.

- Hussain H, Truong T, Bansal N, Bhandari B. 2017. The effect of manipulating fat globule size on the stability and rheological properties of dairy creams. Food Biophys 12:1-10.
- Jafari SM, Assadpoor E, He Y, Bhandari B. 2004. Re-coalescence of emulsion droplets during high-energy emulsification. Food Hydrocoll 22:1191-1202.
- Lee SH, Lefèvre T, Subirade M, Paquin P. 2009. Effects of ultra-high pressure homogenization on the properties and structure of interfacial protein layer in whey protein-stabilized emulsion. Food Chem 113:191-195.
- Leong WF, Man YBC, Lai OM, Long K, Nakajima M, Tan CP. 2011. Effect of sucrose fatty acid esters on particle characteristics and flow properties of phytosterol nanodispersions. J Food Eng 104:63-69.
- Long Z, Zhao M, Zhao Q, Yang B, Liu L. 2012. Effect of homogenisation and storage time on surface and rheology properties of whipping cream. Food Chem 131:748-753.
- McCrae CH, Law AJR, Leaver J. 1999. Emulsification properties of whey proteins in their natural environment: Effect of whey protein concentration at 4 and 18% milk fat. Food Hydrocoll 13:389-399.
- Murray BS. 2002. Interfacial rheology of food emulsifiers and proteins. Curr Opin Colloid Interface Sci 7:426-431.
- Pal R. 2011. Rheology of simple and multiple emulsions. Curr Opin Colloid Interface Sci 16:41-60.
- Perrier-Cornet JM, Marie P, Gervais P. 2005. Comparison of emulsification efficiency of protein-stabilized oil-in-water emulsions using jet, high pressure and colloid mill homogenization. J Food Eng 66:211-217.
- Pichot R, Spyropoulos F, Norton IT. 2010. O/W emulsion stabilized by both low molecular weight surfactants and colloidal particles: The effect of surfactant type and concentration. J Colloid Interface Sci 352:128-135.
- Roach A, Harte F. 2008. Disruption and sedimentation of casein micelles and casein micelle isolates under high-pressure homogenization. Innov Food Sci Emerg Technol 9:1-8.
- Rouimi S, Schorsch C, Valentini C, Vaslin S. 2005. Foam stability and interfacial properties of milk protein-surfactant systems. Food Hydrocoll 19:467-478.
- Szűts A, Szabó-Rèvèsz P. 2012. Sucrose ester as natural surfactants in drug delivery systems —A mini-review. Int J Pharm 433:1-9.
- Tual A, Bourles E, Barey P, Houdoux A, Desprairies M, Courthaudon JL. 2006. Effect of surfactant sucrose ester on physical properties of dairy wipped emulsions in relation to those of O/W interfacial layers. J Colloid Interface Sci 295:495-503.
- Wu S, Whan G, Lu A, Li Y, Zhou X, Chen L, Cao J, Zhang L. 2016. Effects of glycerol monostearate and Tween 80 on the physical properties and stability of recombined low-fat dairy cream. Dairy Sci Technol 96:377-390.
- Zhao QZ, Zhao MM, Yang B, Cui C. 2009. Effect of xanthan gum on the physical properties and textural characteristics of whipped cream. Food Chem 116:624-628.
- Zhao Q, Kuang W, Long Z, Fang M, Liu D, Yang B, Zhao M. 2013. Effect of sorbitan monostearate on the physical characteristics and whipping properties of whipped cream. Food Chem 141:1834-1840.
- Zhao QZ, Liu DL, Long Z, Yang B, Fang M, Kuang W, Zhao M. 2014. Effect of sucrose ester concentration on the interfacial characteristics and physical properties of sodium caseinate-stabilized oil-in-water emulsions. Food Chem 151:506-513.